

A Year Later

Health Informatics at LCHD/CHC

Jefferson E. McMillan-Wilhoit

Director, Health Informatics and (Interim) Technology

A Year In Review

By The Numbers



7

FTE



473 Questions



89 Reports



4 Data Use Agreements



Data Availability



- Single Source of truth
 for Lake County Health
 Department and
 Community Health Center
 (LCHD/CHC) Data
- Provides minimum necessary access
- Central part of **futurestrategy**



- Data use agreement with
 State of Illinois for
 Births, Deaths, Emergency
 Department Visits, and
 Hospital Inpatient Visits
- Memorandum of Understanding with Northwestern Lake Forrest and Advocate Condell

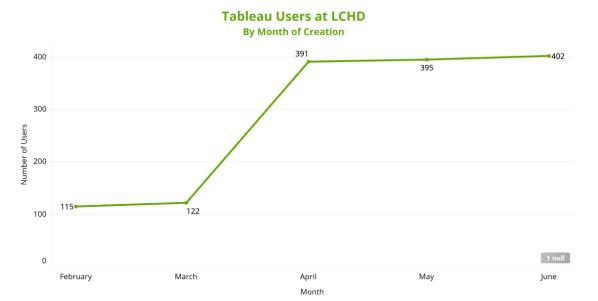
Information Access



- Single location to get any information
- Single platform that is easy to use
- Single workflow for obtaining and accessing information

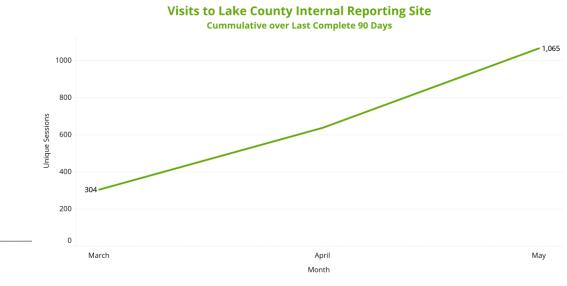


Information Adoption



Health Department and Community Health Center

From **32 Active** Users in June, 2018 to **402 Active** Users in June, 2019



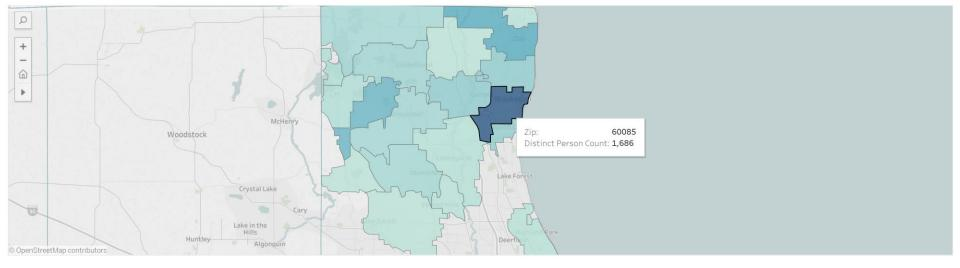


Questions We Have Answered

Where are Services Needed Most?

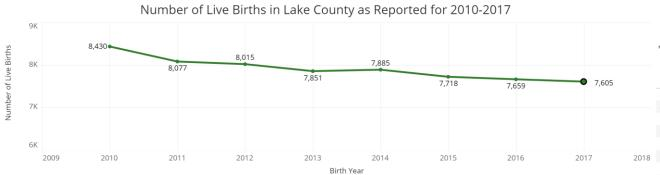
Distinct Pe... 63 1,68

MAT and Psychiatry Patient Zip Code Distribution





Are Births in Lake County Changing?

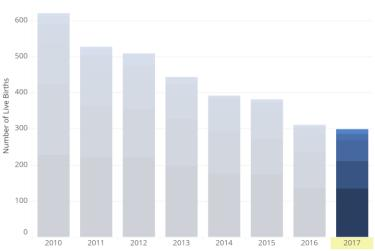


Reported by the Illinois Department of Public Health

Mother's Age at Time of Live Birth in Lake County as Reported for 2010-2017

	Mean Mother Media Age	n Mother Age	Minimum Mother Age	Maximum Mother Age
2010	29.14		13.0	
2011				
2012			14.0	49.0
2013				
2014			14.0	
2015				
2016	29.95		14.0	54.0
2017	30.15	31.0	14.0	52.0

Live Births with Mothers Aged 19 Years and Under in Lake County as Reported for 2010-2017



Number of Live Births in Lake County by Mother's Residence City as Reported for 2010-2017

*To visualize by city click on the desired year on the "Number of Live Births in Lake County as Reported for 2010-2017" line.

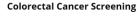
Mother Residence City	2017
ANTIOCH	255
ARLINGTON HEIGHTS	1
BANNOCKBURN	3
BARRINGTON	80
BEACH PARK	170
BUFFALO GROVE	239
CARY	5
DEER PARK	24
DEERFIELD	198
FOREST LAKE	1
FOX LAKE	72
FOX RIVER GROVE	2
GAGES LAKE	2
GRAYSLAKE	343
GREAT LAKES	98
GREEN OAKS	5
GURNEE	376
HAINESVILLE	46
HAWTHORN WOODS	72
HIGHLAND PARK	235
HIGHWOOD	53
INDIAN CREEK	5
INGLESIDE	96
ISLAND LAKE	34
IVANHOE	1
KILDEER	17
LAKE BARRINGTON	18
LAKE BLUFF	104
LAKE FOREST	123
LAKE VILLA	196
LAKE ZURICH	241
LAKEMOOR	46
LIBERTYVILLE	222
LINICOL VICTIBE	22



What is the Quality of Care We Provide to Out Patients?

UDS Quality Of Care Measures
Colored year-to-date measures are compared to the submitted 2018 UDS data (Green = increase; Blue = decrease)

Age of Prenatal Care Patients 794 Number of Prenatal Patients YTD	Early Entry Into Prenatal Care 73.9% ▲ 11.0% change from 2018 ▲	Childhood Immunization Status 38.7% ▲ 6.0% change from 2018 ▲	Cervical Cancer Screening 69.6% ▲ 1.1% change from 2018 ▲	Weight Counseling for Ages < 18 years 42.3% ▼ 6.3% change from 2018 ▼
BMI Screening And Follow-Up 87.6% ▲ 2.4% change from 2018 ▲	Tobacco Screening and Cessation 67.6% ▼ 7.7% change from 2018 ▼	Asthma Medication Use 61.8% ▼ 17.2% change from 2018 ▼	Coronary Artery Disease Lipid Therapy 85.0% • 2.8% change from 2018 •	Ischemic Vascular Disease Medication Use 87.3% ▲ 2.5% change from 2018 ▲



21.9% ▼ 2.5% change from 2018 ▼ **HIV Linkage To Care** 100.0%

▲ 0% change from 2018 ▲

Depression Screening and Plan

64.2%

▼ 4.3% change from 2018 ▼

Dental Sealants For Children

77.1%

▼ 1.6% change from 2018 ▼



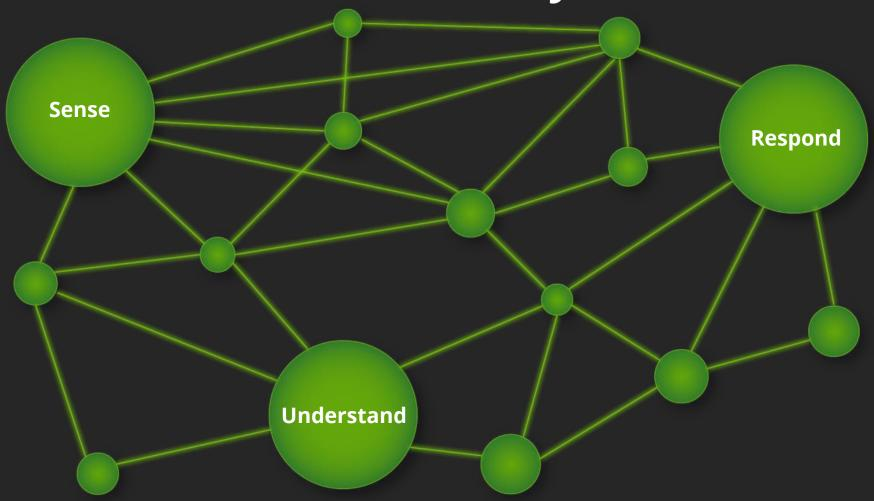


Where We Are Going

Health Nervous System



Health Nervous System





Health Nervous System



Systems of Record

Electronic Health Record EnerGov Chameleon BOSS/UltiPro SharePoint Microsoft Forms Adobe

Local Health Systems State Government Partners Community Members



Systems of Analytics

Tableau R ArcGIS SQL Server Microsoft Azure



Systems of Engagement

Decision Support Trigger and Alert Machine Learning/Al Community Hub



Community Information Hubs



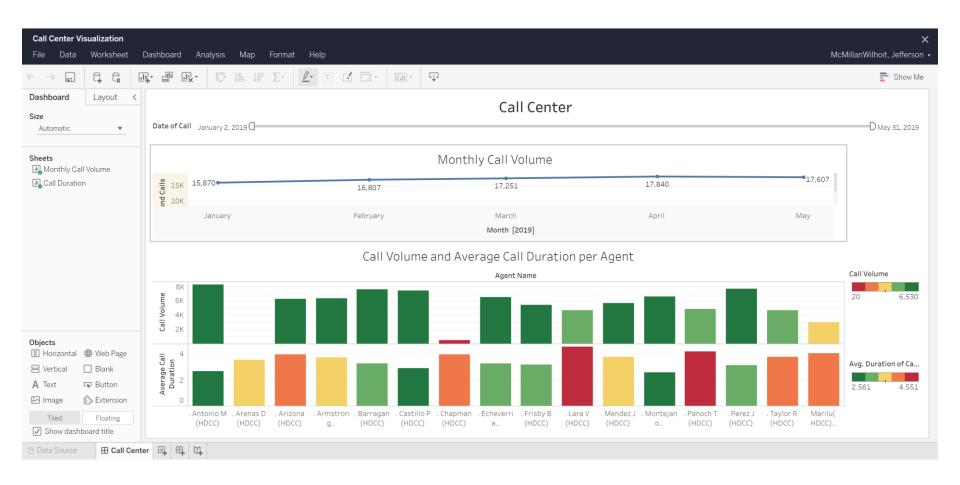
- Central place for community to understand the health of the County
- Updated regularly to instill trust

- Enhance transparency and accountability
- Drive us to greater
 effectiveness and efficiency



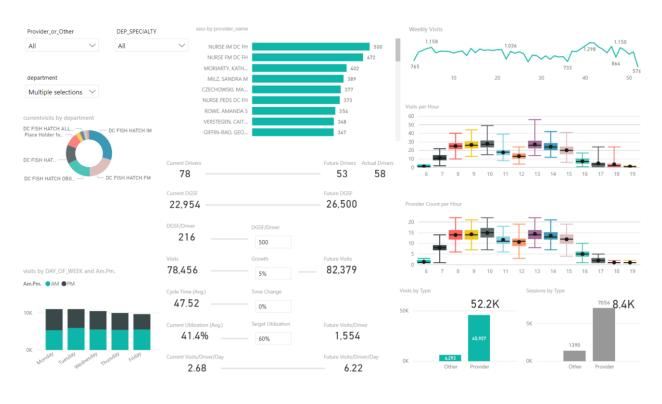


Information Self-Service





Predictive Decision Support and Artificial Intelligence



- Quality Outcomes
- Disease Incidence (Both Communicable and Chronic)
- Revenue and Expense
- Population Shifts
- Healthcare Access
- Healthcare Costs
- Resident Specific
 Care Advice
- Professional Availability
- So much more...

Transform from **reactive** to **proactive**









3010 Grand Avenue, Waukegan, Illinois 60085 (847) 377-8000 health.lakecountyil.gov



HealthDepartment



@LakeCoHealth



HealthDepartment